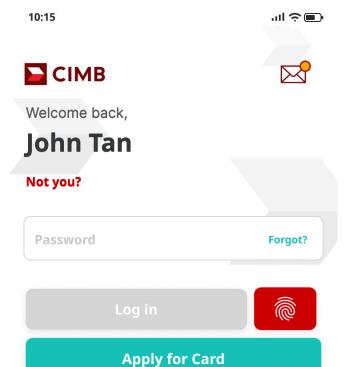
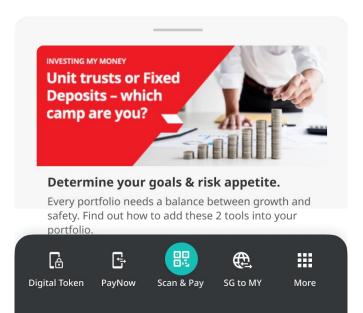
CIMB SGD Fixed Deposit Account

Fixed Deposit Placement Guide for Existing Customers





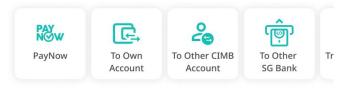
Step 1:

Login to CIMB *Clicks* application on your mobile device.

Upon logging in, you will arrive at the CIMB *Clicks* homepage.

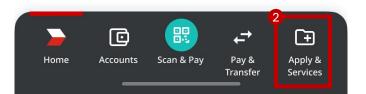


What would you like to do today?



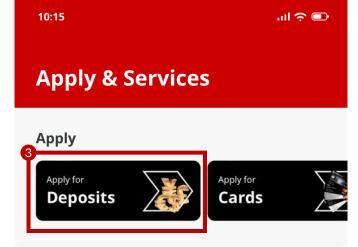
Explore



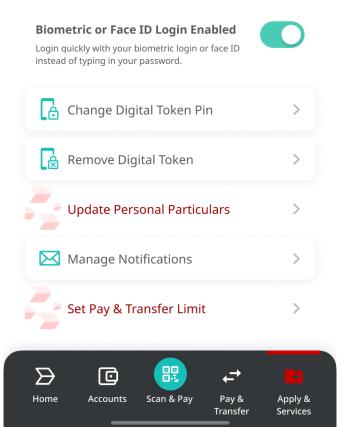


Step 2:

Tap on the "Apply & Services" icon in the navigation bar.



App, Security and Profile Settings



Step 3:

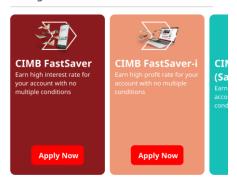
Select "Apply for Deposits".



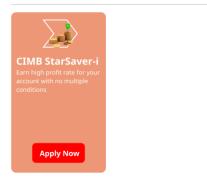
Apply



Savings Accounts



Current Accounts



Fixed Deposit



Step 4:

Scroll to the bottom of the page for our Fixed Deposit offerings. Select the Fixed Deposit of your choice.

In this example, SGD Fixed Deposit is selected.

Tap on "Apply Now" to continue with your Fixed Deposit application.



Advisory from the Singapore Police Force

Your bank account should be for your own use, and you are responsible for all transactions made through your bank account.

You may be facilitating criminal activities such as money laundering and/or unlicensed money lending if you:

- ! Knowingly allow people to operate, access and/or control your bank account
- Movingly receive money from strangers, dubious sources, or other unverified sources.

You can be prosecuted for the relevant offences if your bank account is used to receive or transfer money linked to criminal activities. These offences carry a punishment of a fine and/or imprisonment.

You should make the necessary application to your bank if you wish to authorise the operation, access and/or control of your bank account by a third party. A failure to do so would subject your bank account to additional risk mitigation measures, and in some cases, your bank may terminate or restrict your use of your bank account and other related accounts you may have with your bank.

Ok, got it!

Step 5:

Read and acknowledge the "Advisory from the Singapore Police Force" before proceeding.



Step 6: Personal Information

Fill in your Country of Birth.

Step 7: Foreign Account Tax Compliance Act (FATCA)

Declare your status under the "Foreign Account Tax Compliance Act (FATCA)".

Step 8: Tax Residency Declaration

Declare your Tax Residency by selecting your Tax Residency Country and ensuring that your TIN number is correctly inputted.

Step 9:

Tap "Next" to proceed.

10:15





Select From Account

From Account

We will use your mailing address and specimen signature of the selected account for your new Fixed Deposit account.



STARSAVER



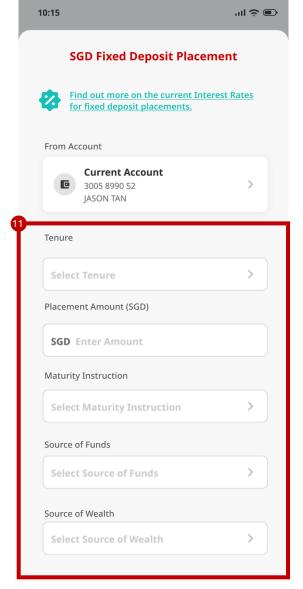
3005 8990 52

Available Balance: SGD 25,890.65JASON TAN

>

Step 10:

Select the account you wish to input funds from.



Terms and Conditions

By tapping on 'Submit', you agree to the Terms and Conditions of the Terms and Conditions.



Step 11:

Fill in the following relevant details for the Fixed Deposit that you wish to place:

Tenure: Duration of the Deposit

- 1, 2, 3, 6, 9, 12, 18 and 24 months

Placement Amount (SGD): Amount placed in Fixed Deposit

Maturity Instruction:

- Renew Principal and Withdraw Interest
- Renew Principal and Interest
- Withdraw Principal and Interest

Source of Funds

 Savings; Business Income; Sales of Investment/Property; Others (and enter remarks)


Source of Wealth


Employment; Business; Rental; Investment;
 Inheritance/Gift; Others (and enter remarks)

Step 12:

Tap "Submit" to finish your Fixed Deposit application.

CIMB Why Wait Fixed Deposit-i Account Fixed Deposit Placement Guide for Existing Customers






Step 1:

Login to CIMB *Clicks* application on your mobile device.

Upon logging in, you will arrive at the CIMB *Clicks* homepage.




What would you like to do today?




Explore






Step 2:

Tap on the "Apply & Services" icon in the navigation bar.



App, Security and Profile Settings



Step 3:


Select "Apply for Deposits".



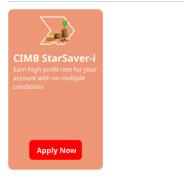
Apply

Deposits Cards Loans Investments Insur-

Savings Accounts



Current Accounts



Fixed Deposit



Step 4:

Scroll to the bottom of the page for our Fixed Deposit offerings. Select the Fixed Deposit of your choice.

In this example, Why Wait Fixed Deposit-i is selected.

Tap on "Apply Now" to continue with your Fixed Deposit application.

Advisory from the Singapore Police Force

Your bank account should be for your own use, and you are responsible for all transactions made through your bank account.

You may be facilitating criminal activities such as money laundering and/or unlicensed money lending if you:

- Knowingly allow people to operate, access and/or control your bank account
- Movingly receive money from strangers, dubious sources, or other unverified sources.

You can be prosecuted for the relevant offences if your bank account is used to receive or transfer money linked to criminal activities. These offences carry a punishment of a fine and/or imprisonment.

You should make the necessary application to your bank if you wish to authorise the operation, access and/or control of your bank account by a third party. A failure to do so would subject your bank account to additional risk mitigation measures, and in some cases, your bank may terminate or restrict your use of your bank account and other related accounts you may have with your bank.



Step 5:

Read and acknowledge the "Advisory from the Singapore Police Force" before proceeding.







Personal Information



Foreign Account Tax Compliance Act (FATCA)

Your security and keeping our financial system safe is important. That is why we are committed to being FATCA compliant. For us, we must identify and submit information on accounts directly or indirectly held by U.S. persons to the Inland Revenue Authority of Singapore (IRAS). Are you a U.S. citizen, U.S resident or U.S green card holder?



Tax Residency Declaration

Tax Residency 1



Step 6: Personal Information

Fill in your Country of Birth.

Step 7: Foreign Account Tax Compliance Act (FATCA)

Declare your status under the "Foreign Account Tax Compliance Act (FATCA)".

Step 8: Tax Residency Declaration

Declare your Tax Residency by selecting your Tax Residency Country and ensuring that your TIN number is correctly inputted.

Step 9:

Tap "Next" to proceed.

0:15



Select From Account

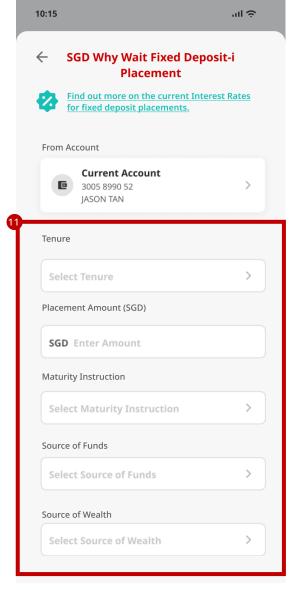
From Account

We will use your mailing address and specimen signature of the selected account for your new Fixed Deposit account.



Step 10:

Select the account you wish to input funds from.



Terms and Conditions

By tapping on 'Submit', you agree to the Terms and Conditions of the Terms and Conditions.



Step 11:

Fill in the following relevant details for the Fixed Deposit that you wish to place:

Tenure: Duration of the Deposit

- 1, 2, 3, 6, 9, 12 and 18 months

Placement Amount (SGD): Amount placed in Fixed Deposit

Maturity Instruction:

- Renew Principal Only
- Do Not Renew

Source of Funds

 Savings; Business Income; Sales of Investment/Property; Others (and enter remarks)

Source of Wealth

- Employment; Business; Rental; Investment; Inheritance/Gift; Others (and enter remarks)

Step 12:

Tap "Submit" to finish your Fixed Deposit application.



Deposit Insurance Scheme

Singapore dollar deposits of non-bank depositors are insured by the Singapore Deposit Insurance Corporation, for up to S\$100,000 in aggregate per depositor per Scheme member by law. Foreign currency deposits, dual currency investments, structured deposits and other investment products are not insured.