CIMB SGD Fixed Deposit Account


Fixed Deposit Placement Guide for New Customers



Step 1:

Navigate to CIMB website. (https://www.cimb.com.sg/en/persona l/home.html)

Click on the menu bar on the top left corner.





CIMB Pulse

Savings Strategies

Investing My Money

Travel Tips

Planning For My Future

Thinking About Insurance



Fixed Deposit

Cards

Loans &

Financing

Investments
Insurance

Other Services Y



CIMB Clicks

Payment &

Applications

Consult-OnTheGo

Transfers

Online

Digital Services



~

Promotions



Help & Support

Latest Promotions

CIMB Card Deals

Events

Contact Us

Branch Locator

FAQ

Rates & Charges

General Terms and Conditions

V


Download Center

Ways to Bank

Regulations & Policies

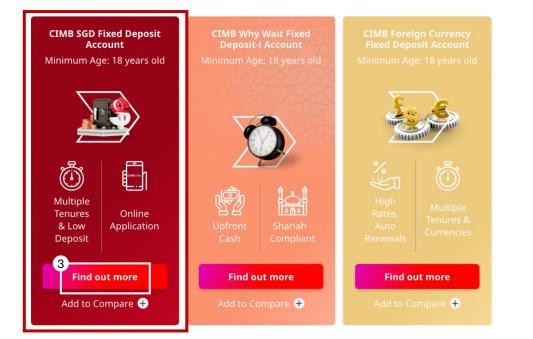
Step 2:

Select "Fixed Deposit" to proceed.



Browse Fixed Deposit





Step 3:

Click on "Find out more" to browse the benefits of the different Fixed Deposit accounts that we offer.





Features & Benefits









Choose from tenures of 1, 2, 3, 6, 9, 12, 18 and 24 months, with low initial deposit from S\$1,000.

Grow with attractive Online SGD FD Rate in SG!

TENURE	PERSONAL BANKING ONLINE PROMO INTEREST RATE (%P.A.) S\$10,000 AND ABOVE	PREFERRED BANKING ONLINE PROMO INTEREST RATE (%P.A S\$10,000 AND ABOVE
3 Months		
6 Months		
9 Months		

Step 4:

Select the Fixed Deposit of your choice.

In this example, SGD Fixed Deposit is selected.

Click on "Apply Now" to continue with your Fixed Deposit application.

 □ Personal
 ∨

 □ CIMB
 Q | 0

SGD Fixed Deposit Single Citizenship Declaration Form

Our online application is ONLY applicable for single citizenship holder.


If you [and if applicable, your joint applicant(s)] hold more than 1 citizenship(s), including passport(s), from more than one country(ies) or jurisdiction(s), please visit our branch at **30 Raffles Place**, **#03-03**, **Singapore 048622**. For information on opening hours and directions, please visit this page.

Please ensure information provided below matches that of the subsequent application form.

Salutation/Title*		Full Name as per NRIC/Passport*
Select	~	eg. Zain Sharin
Contact Number*		Email*
+65 Y 123456789		eg. zain.sharin@email.com
For Joint Applicants Please fill up the details of your joint applicant(s), if applicab	le.	
	le.	Full Name as per NRIC/Passport
Please fill up the details of your joint applicant(s), if applicab	le.	Full Name as per NRIC/Passport Skip this step if you are not opening a joint application
Please fill up the details of your joint applicant(s), if applicab		and a supplemental and the supplemental and supplemental

By submitting this form*:

- 1) I/We declare that I/we have provided accurate and complete information in relation to my/our citizenship/nationality (including multiple citizenship/nationality) and undertake to keep CIMB Bank informed immediately of any changes in my/our information given relating to my/our citizenship/nationality.
- 2) I/we confirm that I/we have read, understood and agreed to the Terms and Conditions Governing Personal Data Protection Act 2012.
- 3) I/We warrant that I am/ we are or will be the user(s) and/or subscriber(s) of the Contact Number(s) and/or Email(s) provided and agree and consent to allow a representative of CIMB Bank Berhad to contact me/us using the contact details provided to discuss the product or service indicated.
- I/We declare that I [and if applicable, my joint applicant(s)] do not have multiple citizenship(s).*:



In addition to CIMB Group's Privacy Policy, this website is protected by reCAPTCHA which is subject to Google's Privacy Policy and Terms of Service.

Step 5: SGD Fixed Deposit Single Citizenship Declaration Form

Fill in the relevant sections of the declaration form accordingly – dependent on account type – Individual or Joint Account.

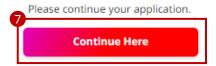
Step 6:

After reading the Terms and Conditions, click to "Submit" to complete your declaration.

SGD Fixed Deposit Single Citizenship Declaration Form



We have received your submission regarding the declaration of single citizenship for yourself [and if applicable, your joint applicant(s)] .



Step 7:

Click on "Continue Here" to proceed.



Getting Started

This form will take you less than 10 minutes to complete. If you require assistance, please call CIMB At-Your-Service at +65 6333 7777.

Documents Required	~
*This field is required.	
Account Type* Individual application Joint application	
Note: Due to increase in volume of applications, please expect a longer processing time. Thank you for your understanding	J.
Apply with ease using Singpass	
9a With your Singpass, use Myinfo to retrieve your personal details for even faster application.	
Retrieve Myinfo with singpass	
No Singpass Account? Don't worry, apply manually here.	

To safeguard your personal data, please ensure your PC or device is connected to a secure network and do not leave your device unattended while you are submitting this form.

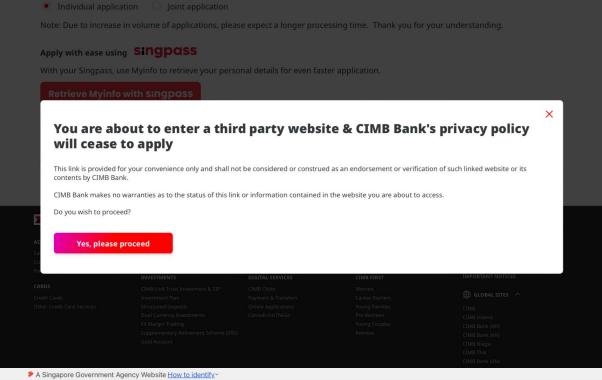
Step 8:

Please select account type:

- Individual
- Joint Account

Step 9:

You may choose to apply via (a) Singpass – MyInfo or (b) manually by clicking "here".



Beware of account takeovers ^

Scammers may manipulate victims to change their Singpass contact details, e.g. email and mobile number. This allows the scammers to receive the victim's One-Time Passwords or take over the Singpass account to commit crimes. If you suspect your account has been compromised, call the Singpass





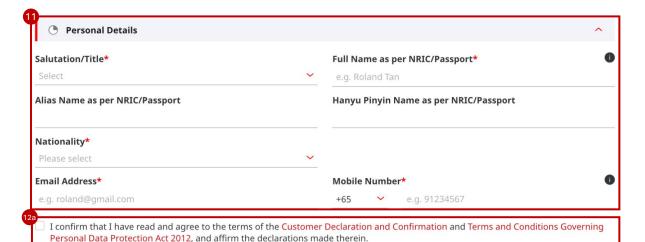
Step 10: Personal Details (for Singpass Applicants)

You will be directed to an external browser and log in via the Singpass application.



Application Process







Step 11: Personal Details (for Manual Applicants)

Fill in the relevant personal details in the required fields:

- Salutation
- Full Name as per NRIC/Passport
- Nationality
- Email Address
- Mobile Number

Note: This step would not be required for applicants applying via Singpass.

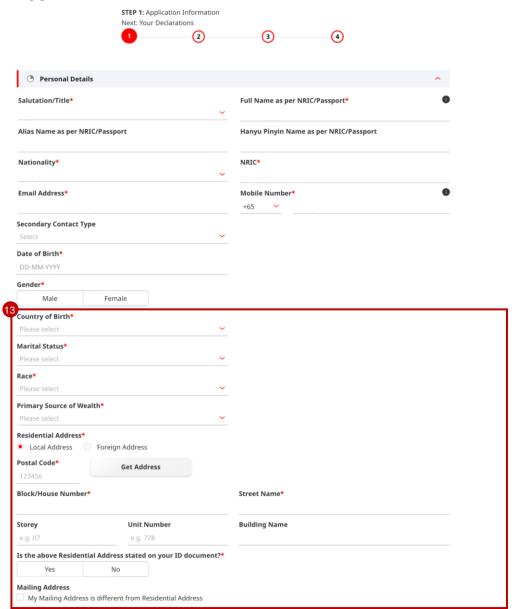
Step 12:

Fill in the acknowledgment form at the bottom of the page.

After reading the Terms and Conditions, click to "Next" to proceed.

CIMB SGD FIXED DEPOSIT ACCOUNT

Application Process

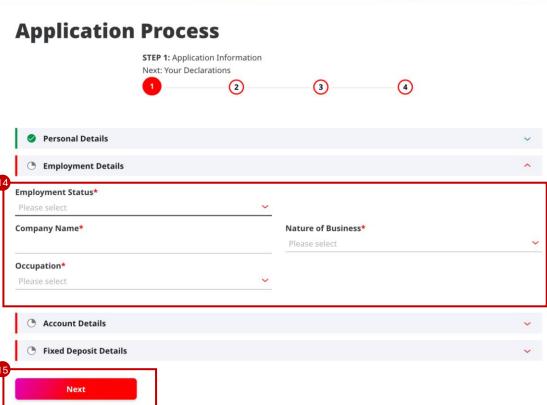


Step 13: Personal Details (for both Singpass and Manual Applicants):

Fill in the in required fields as shown below:

- Country of birth
- Marital status
- Race
- Primary source of wealth
- Residential Address





Step 14: Employment Details

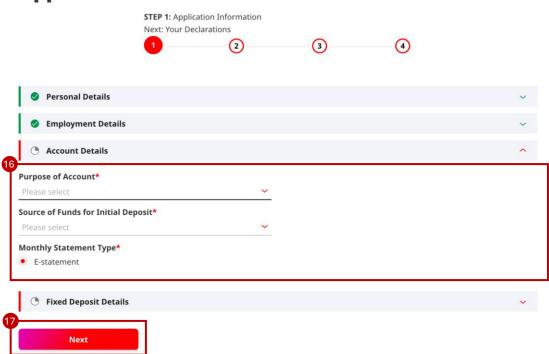
Fill in the fields of the following:

- Employment status
- Company name
- Nature of business
- Occupation

Step 15:



Application Process



Step 16: Account Details

Select the options which are applicable.

Purpose of Account:

- Accumulated savings
- Business income
- Sales of investment/property
- Others

Source of Funds for Initial deposit:

- Savings
- Salary crediting
- Transactional
- Investment
- Others

Step 17:



Application Process STEP 1: Application Information Next: Your Declarations 4 **Personal Details** Employment Details Account Details Fixed Deposit Details **Mode of Deposit** Debit from CIMB FastSaver Acc Currency Deposit Amount* SGD Interest Rate (% p.a) Tenure Maturity Renewal Instruction*

Step 18: Fixed Deposit Details

Select the options which are applicable.

Tenure:

You may choose from the different tenures: 1,2,3,6,9,12,18,24 months.

Maturity Renewal Instruction:

- Principal + Interest
- Principal only
- Do not renew

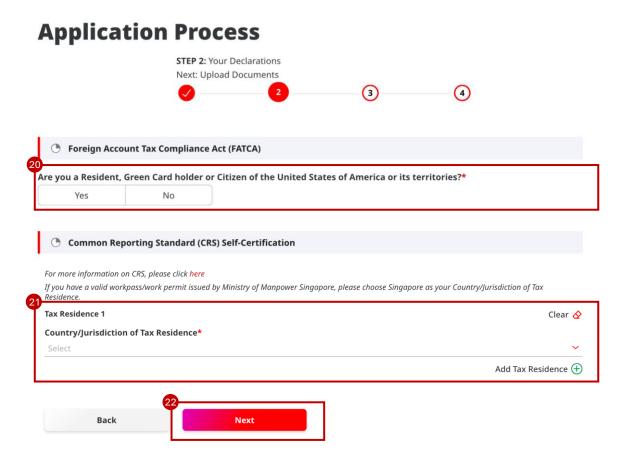
Note: You may change the maturity renewal instructions in the CIMB *Clicks* mobile application.

Deposit amount:

Enter the "Deposit Amount" that you wish to fund in and the interest rate to which you are eligible to enjoy based on your tenure will be shown.

Step 19:





Step 20: Foreign Account Tax Compliance Act (FATCA)

Declare your status under the "Foreign Account Tax Compliance Act (FATCA)".

Step 21: Common Reporting Standard (CRS) Self-Certification

Declare the Country/Jurisdiction of Tax Residence.

Step 22:



Application Process STEP 3: Upload Documents Next: Review & Confirm Upload Document(s) Upload the document(s) that are required to continue your application process. Only PDF, JPEG, PNG and TIFF file formats are supported Maximum size per file is 5MB File name cannot contain special characters (eg. &*@#\$!^) Photocopy of NRIC (Front) Upload I have both front and back copy in a single file Photocopy of NRIC (Back) Upload **Upload Signature** Sign or upload your signature with the below requirements. • Only PDF, JPEG, PNG and TIFF file formats are supported Maximum size per file is 5MB File name cannot contain special characters (eg. &*@#\$!^) **Upload Signature** Sign Here **Back**

Step 23: Upload Documents

Upload a photocopy of your NRIC as requested.

Note: This step would not be required for applicants applying via Singpass.

Step 24: Upload Signature

You may choose to upload a photograph of your signature or click on the button "Sign Here".


Step 25:

Fixed Deposit


CIMB SGD FIXED DEPOSIT ACCOUNT

Application Process

STEP 4: Review & Confirm



Principal Applicant



Before you submit

Are you referred by a friend or family member?

Yes No

By submitting the Referrer's personal data, you represent and warrant that: (i) you have obtained the Referrer's consent to provide us with the Referrer's personal data; and (ii) you have read, understood and agree to abide and be bound by the applicable terms and conditions governing the relevant CIMB referral programme and/or promotion available at our official CIMB SG website.

Do you have a promo code?

Yes No

Step 26:

Review the accuracy of the details submitted in the previous sections and fill in the Referral Section accordingly.

Acknowledgement

Advisory from the Singapore Police Force - Warning

Your account should be for your own use and you are responsible for all transactions made through your account.

You may be facilitating criminal activities such as money laundering and/or unlicensed money lending if you:

- 1. Knowingly allow other people to operate, access and/or control of your account; and/or
- 2. Knowingly receive money from strangers, dubious sources, or other unverified sources.

You can be prosecuted for the relevant offences if your account is used to receive or transfer money linked to criminal activities. These offences carry a punishment of a fine and/or imprisonment.

You should make the necessary application to your financial institution if you wish to authorise the operation, access and/or control of your account to a third party. A failure to do so would subject your account to additional risk mitigation measures, and in some cases, your financial institution may terminate or restrict your use of your account and other related accounts you may have with your financial institution.



I/We acknowledge that I/we have read and agree to all the above.

Notice And Consent In Respect Of Products And/Or Services Offered By CIMB Bank Berhad

I/We agree and consent that CIMB Bank Berhad (collectively "CIMB") may collect, use, disclose and process my/our personal information provided by me/us to CIMB, for one or more purposes stated in CIMB's Personal Data Protection Terms and Conditions including for the purposes of sending me/us marketing, advertising and promotional information ("Marketing Messages") about other products/services that CIMB and its affiliates, related corporations and third party service providers may be offering or which CIMB believes may be of interest or benefit to me/us ("Marketing Purpose"), by way of:

Noice Call Text Messages: SMS/WhatsApp/Other messaging platform

Note: Please indicate your consent to the above, and preference for the mode of communication, by checking in the applicable box(es) above.

In the event that no indication is made on the above, CIMB reserves its right to send Marketing Messages to your Singapore telephone number registered with CIMB ("Registered Number") if you have an ongoing relationship with CIMB or if the Registered Number is not registered with the National Do Not Call Registry.



Step 27: Acknowledgment

Fill in the acknowledgment form at the bottom of the page.

Step 28: Mode of Contact

Select your preferred mode of contact.

Step 29:

Click "Submit" to finish your Fixed Deposit application.



Thank you for your application.

CIMB SGD Fixed Deposit Account

Application Reference No: 1-492XA4

Please transfer the funds for your Fixed Deposit into your new CIMB FastSaver, account number: 1000130961 from another Bank in Singapore. The CIMB FastSaver will be used to facilitate your Fixed Deposit placement and returns upon maturity.

Note: Please FAST in from your single name personal bank account. We do not accept funds from remittance agencies such as Wise, Western Union etc.

An email has also been sent to the email address you have indicated in this application, with details of your account(s) and summary of next steps.

Thank you for your application. Share with us your account opening experience by clicking here.

Deposit Insurance Scheme

Singapore dollar deposits of non-bank depositors are insured by the Singapore Deposit Insurance Corporation, for up to \$\$100,000 in aggregate per depositor per Scheme member by law. Foreign currency deposits, dual currency investments, structured deposits and other investment products are not insured.

Back to Home

Successfully submitted the application for SGD Fixed Deposit.

Note: The application number here provided is for reference within this guide.



Deposit Insurance Scheme

Singapore dollar deposits of non-bank depositors are insured by the Singapore Deposit Insurance Corporation, for up to S\$100,000 in aggregate per depositor per Scheme member by law. Foreign currency deposits, dual currency investments, structured deposits and other investment products are not insured.